Written by Prasad Bhogle Saturday, 10 May 2008 17:30

Summary	=
---------	---

Oracle iStore enables the creation and maintenance of high quality web stores which is based on Oracle Database with full integration

with Oracle E-Business Suite 11i. Since Oracle iStore has look and feel of a website, it allows easier collaboration with customers, suppliers,

distributors etc. Oracle iStore is fully integrated with Oracle Order Management. Oracle iStore use Java Server Pages (JSP) technologies

to implement web features. Using same product database based on Oracle inventory, Oracle iStore provides development of different websites for different customers

#### **Oracle iStore Overview:**

Oracle iStore consists of two distinct but integrated user interfaces viz. Administrative Application and Customer Application

Administrative Application is used for :

Written by Prasad Bhogle Saturday, 10 May 2008 17:30

- Create Unlimited Number of Sites
- Setup Pricelists, Shipping Methods etc.
- Build Product Catalog using Oracle Inventory
- Change site look and Feel by selecting different Section Templates and Product Display Templates
  - View and Configure Workflow notifications
  - View Business and Operational Reports

Customer Application is full web based Shopping Application. It has various features viz.

- Online shopping and orders processed into Oracle Order Management
- Saves and Share Carts, Quotes etc
- Track Orders
- Cancel Orders
- Submit Return Orders
- Store and access user addresses and credit card data

Order iStore is an integrated part of E-Business Suite. It communicates with various Oracle EBS modules.

Oracle iStore Include following components:

- Business Objects- The schema for storing customer orders, product catalog and presentation element (IBE & ASO Database Schema)
- Runtime Services & APIs- These include PLSQL and Java based APIs which manipulate the Business Objects (Data)

Written by Prasad Bhogle Saturday, 10 May 2008 17:30

- Configurable Customer Application Templates- All customer application menus and pages are customizable using logical template names
- Processing and Routing Templates- In combination with display templates, these templates contain logic and appropriate business flows
- Oracle BLAF (Browse Look And Feel) compliant user interface for Administrative and customer application

#### **Mandatory Modules for Oracle iStore**

Oracle Receivables: AR is need to acces Customer and related information viz. Customer Details, Calculate Taxes, Generates Invoices

Oracle General Ledger: GL is needed for providing Business Unit Information to iStore and setting up of Chart of Account, Calendar, Currencies and Business Unit

Oracle Human Resources: HR Stores information related to organization and needed for tasks like setting up of Business Group, Locations, Legal Entities, Operating Unit, Employees, Bill-To and Ship-To Countries

Written by Prasad Bhogle Saturday, 10 May 2008 17:30

Oracle Inventory: Stores all products (also called as items in inventory terminology)

Oracle Order Management- iStore is can be called as WEB based Order Management for Order capture. iStore uses OM to track and process customer orders and shipping details. iStore uses Order Capture APIs and Schema to communicate with OM. OM is required include setting of System Parameters, Transaction Types, Workflows, Order Number sequence, defaulting rules, flag shipping methods as web enables, payment types

Oracle CRM Technology Foundation -This must be implemented in order for iStore to work properly.

#### Important Responsibilities

Following responsibilities are needed to implement Oracle iStore

- iStore Administrator Required for Setup content, section, site, templates etc
- iStore Concurrent Program Administrator-Required for Execute concurrent programs for data refresh
  - IBE CUSTOMER:-Required for Placing Orders using iStore website
- CRM HTML Administrator (with all available ROLES):-Required for Setting business users and associate them to appropriate receivables account, Create Roles
  - Application Developer:- Required for Setting message codes and message text
  - Application Developer Common Modules (AK DEVELOPER):-Setup regions, region

Valid Value from LOV

Written by Prasad Bhogle Saturday, 10 May 2008 17:30 items/attributes used for Post Sales (Order Tracking) **Important Profiles Profile Option Name Value IBE:Category Set** 

#### **IBE:Item Master Organization**

Valid Value from LOV

MO:Operating unit

Valid Value from LOV

### IBE:Price Event For Shopping C

### **Batch Processing**

IBE:Create Order In Entered

### Yes

### IBE:Shopping Event Bef

### **Enter Order Line**

### IBE:Default Payment

### Valid Value from LO'

### JTF\_PROFILE\_DEF

671

Written by Prasad Bhogle Saturday, 10 May 2008 17:30

### JTF\_PROFILE\_D

### jtfucss.css

Written by Prasad Bhogle Saturday, 10 May 2008 17:30

### JTF\_PROFILE\_I

USD

### JTF\_PROFILE

21819 (iStore A

### ASO:Automati

Yes

### ASO:Credit C

## Yes (if CC Al

## ASO:Default

### Store Draft

## ASO:Defaul

## Booked

## ASO:Defau

## Mixed

## ASO:Defau

## No sales c

# ASO:Enat



# ASO:0M

# Yes or No

# HZ:Gene

# Yes (App

# HZ:Gene

# Yes (Apr

# Sequent

# Yes (Site

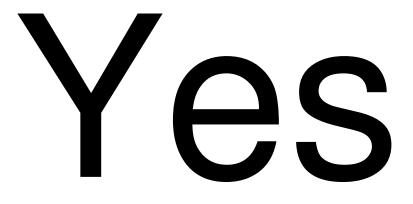
# QP:Item

# Valid Ma

# ASO: A

# Valid Ci

# BE: RE





Written by Prasad Bhogle Saturday, 10 May 2008 17:30

# IStore

# Setup



#### urren

t

# Progr

#### ams

#### **Oracle iStore Made Simple**

Written by Prasad Bhogle Saturday, 10 May 2008 17:30

as

# Store

#### Concu

#### rrent

Progr

#### am

# Mana

ger

#### EXECU

te

#### Concu

#### rent

# Progr

ams

Store

Searc

#### Insert

ate

Store

#### Item

Searc

Gener

# ally

execu

tec

# ONI

Once

or for

# COMP

ete

refres


Store

# Sectio

Searc

# Refre

S



execu

#### tec

# multip

8

# times)

Written by Prasad Bhogle Saturday, 10 May 2008 17:30

#### IStore Store

# Setup

-I We

# Serve

#### **Oracle iStore Made Simple**

Written by Prasad Bhogle Saturday, 10 May 2008 17:30

# Orac

8

# Store

### IS a

### 

# based as the second sec

# applic ation

hence

### there

#### IS a

need

Of

ing of

#### Web

### Serve

r for

#### Variou

S

#### ONS

# etting

#### defaul

# ting

rules

#### order

mana

### geme

nt

# Odifyin

g text

Mess

### ages

oracle

#### forms

Odifyin


9 100ku

#### oracle

forms

#### Unnin

9 Oracl



### Pricin

#### Concu

#### rrent

Progr

ams,

#### SOUICI

rules

# dding

new

#### items

to

#### invent

# ory as well

as

#### attribu

te

chang

es

etting

#### Site

#### 

# orofile

# Option

S

# etting

discov

#### erer

## report

S

# 

### Patch

es

#### **Oracle iStore Made Simple**

Written by Prasad Bhogle Saturday, 10 May 2008 17:30

#### **Oracle iStore Made Simple**

Written by Prasad Bhogle Saturday, 10 May 2008 17:30

#### **Oracle iStore Made Simple**

Written by Prasad Bhogle Saturday, 10 May 2008 17:30 Written by Prasad Bhogle Saturday, 10 May 2008 17:30

### Gusto

#### mer

# 

Catio

# 

# Comp

#### onent

S

#### **Oracle iStore Made Simple**

Written by Prasad Bhogle Saturday, 10 May 2008 17:30

#### iStore

#### utilize

S

#### JSP S

Server

### Dage S

## With

#### APIS

to

#### retriev

8

dyna a

#### 

#### data

along

## With

#### Static

#### data.

#### iStore

USES

## templ

ates

and

#### other

#### COMP

onent

#### StO

#### Drese

nt

#### CUSto

mer

#### ation

Splay

## emp

ates,

Sectio

#### n and

#### Produ

Ct

#### Hierar

Chy/

and

#### Conte

#### Sand

#### 

conte



Written by Prasad Bhogle Saturday, 10 May 2008 17:30

#### IStore Store

# Setup



### 

## Creati

Oh

#### **Oracle iStore Made Simple**

Written by Prasad Bhogle Saturday, 10 May 2008 17:30

## 

as

With

## respo nsibit

y isto

#### re

#### Acimal

### nistra

#### tor

# USING

regula

### oracle

#### ations

#### link or

USING

#### follow!

 http:// <Ho

St

## Name

& Gt. &

t, oct

m/ittlo

#### and

USE

follow!

#### 

# Steps

to

#### create

2

#### catalo



#### **Oracle iStore Made Simple**

Written by Prasad Bhogle Saturday, 10 May 2008 17:30 1

# 

ate to

### Catalo

# 

to see

#### Herar

Chy.

#### Click

#### Sectio

# 

Acces

#### Sories

Sectio

#### Which

is root

Sectio

#### 

#### create

anew

sectio

#### n and

### Open

#### 999

#### to set

#### the

#### Variou

S

### proper

ties.

3.5

elect

#### Acces

#### SOTIES

as

## barent

#### sectio

n and

#### mark

the

Status

#### as

#### Publis

hed.

4.

#### Updat at

8

#### other

### fields

VIZ.

### Sectio

name,

### Sectio

C0de,

#### Descri

# otion

etc.

here

are

#### Mano

atory

Produ

#### Ct

(inven

tory/

#### Attribu

tes

Setup

#### 

### Orac

8

#### invent

Ory viz. W

#### **e**b

#### Status

#### Publis

hed,

Order

#### able

On

Web -

Yes,

Tans

### atable

- Yes,

Custo

### Mer

### Order

Enaol

**e**d-

Yes.

6.5

## 

iStore

## Produ

### CtS

Shoul

### 

## Prese

ntin

## oricell

St

### While

### Store

Site

## Creati

0

SETUP

### and

### Order

Mana

## geme

nt

WORKEL STATES

### OW

### Shoul

doe

# assign

ed to

the

### order

## type

### iStore

(order

# type profile

## Option

### **Oracle iStore Made Simple**

Written by Prasad Bhogle Saturday, 10 May 2008 17:30



Written by Prasad Bhogle Saturday, 10 May 2008 17:30

### IStore Store

# Setup

- Site

Creati



### **Oracle iStore Made Simple**

Written by Prasad Bhogle Saturday, 10 May 2008 17:30

### 

few

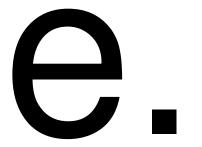
## Steps

create

### an

## iStore

Websit



### **Oracle iStore Made Simple**

Written by Prasad Bhogle Saturday, 10 May 2008 17:30 1

### Click

Sites

### tab at

the

top

# 

Click

### Creat

8

Sites

### Button

to

Open

# Jodat Site

### Detail

S

Updat

### ethe

### Site

Name

### Descri

otion

## fields

3.5

et

#### Defaul

t

# age to "Amer

#### 

## 

4. S

#### et

#### Defaul

#### Curre

ncy to

#### Dollar

V V

5.5

#### et

Walk-I

#### Price

st to

#### S

#### Priceli

St" Or

## any valid

## oricell

St

6.5

et

#### Catalo

ROOt

#### Sectio

n to

#### Creat

**e**c

Sectio

#### 

## PIEVIO

US

#### SIICES

#### Check

#### 

#### check

#### **OXES**

#### excep

t

(Restr

#### ict

#### CUSto

Mer

#### acces

SOY

responsible.

#### nsibilit

8.

#### Click

## Apply/

to

#### Save

#### the

chang

es

9.

Click

## Paym

#### ent

On

Of

## updat

#### e sites

SCIEE

#### n. Add

#### the

neces

#### Sary

#### Daym

ent

## type (invoic

e/cred

#### it Card

etc).

10.

#### Click

## Apply

to

#### Save

## chang

es

#### Click

Shipm

#### ent

#### 

0

#### 

Of

## updat

8

#### Sites

Scree

12.

ACC

#### neces

Sary
Chia

Shippi

#### 

### metho

CS

#### 13.

#### Click

# Apply

#### to

#### Save

#### the

# chang

es

14.

#### Click

# Respo

nsibilit

# y link

0

#### Of

# Udat

8

#### Sites

Scree

n and

#### add

#### 

### responsible.

#### nsibilit

# y and click

apply apply

#### to

Save

the

# chang

es

15.

#### Click

Acces

SLINK

On

and

#### Select

Restri

#### ctions

#### button

and

#### Save

#### the

chang



#### **Oracle iStore Made Simple**

Written by Prasad Bhogle Saturday, 10 May 2008 17:30

#### **Oracle iStore Made Simple**

Written by Prasad Bhogle Saturday, 10 May 2008 17:30

#### **Oracle iStore Made Simple**

Written by Prasad Bhogle Saturday, 10 May 2008 17:30 Written by Prasad Bhogle Saturday, 10 May 2008 17:30

#### IStore Store

#### 

#### istore Store

### Custo

Mer

Webs



#### Brows

ethe

newly

#### create

#### iStore

### Site

# USING

tto://&

t, nost

& Ott. &

# lt;post >/ht

m/ibe

### Zhom

and

# 

# USING

#### USET

#### Which

has

## 

#### 

MER

# respo nsibilit

y, Add

#### the

#### Produ

cts to

#### the

Cart

and

#### Place

#### the

Order.

#### After

### receivi

#### Order

#### Confir

matio

#### SCree

**n**,

### Order

and

#### 

## Orac

8

### Order

Mana

geme

#### nt with

## 

Status

## **COC**

as

#### 

Or

### based

On

#### Store

# Setup

S.

#### iStore

intern

# 

#### Call

### Order

# Captu

re

APIS

(ASO) APIS)

and

### ASO

#### tables

for

#### transf

ering

Order

#### Inform

## ation

from

#### iStore

to

Order

#### Mana

## geme

nt.

## istore

Custo

mizati

#### Ohs-

# 

#### User

## Interfa

#### Ce

# requir

ement

#### Sare

#### not

#### fulfille

# O Dy

seede

## templ

ates

the

#### 

#### CUSto

mizati

#### ONS

## Will be

requir

**e**d.

#### new

#### 

Will be

#### create

#### 0

## seede

#### JSPS

#### Which

Will be

#### attach

ed to

# Displa

**y** 

# emp

#### ates

USING

# Temp

ate

Mana

## ger

SCree

#### Store

Admin

Strativ

#### e site

## reflect

any

chang

#### esin

JSPS,

tem

#### Attribu

tes,

Prices

etc.

Web

Server

#### 

#### have

to be

#### OUIC

ec.

## O VIEW

#### SOUIC

#### **COC**

Of

Class

#### files

#### 

deve

Oper

## neds

to

have

## follow!

tools

aVa

## mpiler

S

e.g.D.

#### 

mpiler

3.9,

#### editor

#### 

## loper

Or

even

#### text

#### editor

editp

#### LIS IS

## Suffici

ent

# O Get

inform

#### ation

about

JSP IS

## gettin

displa

(Which

is not

#### neces

# Sarily

Same

### as JSP

#### name

### 

While

USING

#### iStore

site,

USE

#### follow!

Steps

### ODY

the

#### haro

texts

#### from

#### 

e.g.
field

etc.

#### to

### Oracl

# Applic ations

as

## Applic

#### ation

### oper and

#### ate to

Mess

**age** 

#### maint

#### enanc

#### SCree

#### haro

COCES

labels/

#### texts

#### Store

#### are

#### store

as

#### Mess

ages

#### Datab

ase

With

#### Mess

200

**COC** 

#### Startin

g from

#### et the

appro

### oriate

mess

#### **COC**

query!

### 

Mess

ages

#### SCree

### 

to

#### and

## chang

#### direct

ory to SCOM

#### 

tm

Se

grep

#### COMM

#### and to

file

### given de la constant de la constant

Mess

**age** 

#### **COC**

#### Store

#### JSP3

#### Which

# l give list of

#### contai

### given de la constant de la constant

Mess

#### **COC**

**C.G.** 

# ibe\*.js

#### **Oracle iStore Made Simple**

Written by Prasad Bhogle Saturday, 10 May 2008 17:30 Written by Prasad Bhogle Saturday, 10 May 2008 17:30

#### tant

S/Vie

#### istore

#### Table/

# Purpo;

### Stores

#### Produ(

### Store

# Section

#### istore Store

# i Store

# IStore

# IStore

#### **Oracle iStore Made Simple**

Written by Prasad Bhogle Saturday, 10 May 2008 17:30



Oral Republicant

# ADD

